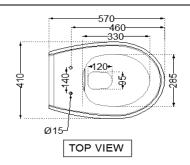
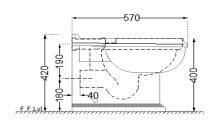
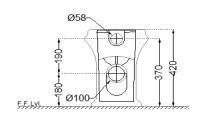
jaquar.com Document No. SNW/QNS/24/955P180UFPM











BACK VIEW

General Information		
Product Code	QPS-WHT-7955P180UFPM	
Brand	Jaquar	
Colour	White	
Туре	Wall Mounted WC	
Material	Ceramic-Vitreous China (VC)	
Product Specification	<u> </u>	
Product Dimension	410X570X420 mm	
Bowl Opening (Inner Dimension)	285x330 mm	
Product Net Weight	27.1 Kg	
Product Gross Weight	32.2 Kg	
Packaging Dimension	575x420x425 mm	
Outlet	Horizontal	
Inlet And Outlet Hole Dimension	Internal diameter of inlet hole dia. Ø 58 ± 3 mm	
	External diameter of outlet hole dia. Ø 100 ± 5 mm	
Product Features	·	
Product Features	Victorian Design, Coordinated Collection. Exclusive Design,Rimless WC with Heavy Duty seat cover. Efficient Flushing, Dual Flush-3/6 LPF,Anti germ glaze.	
ACCESSORIES PROVIDED	·	
UF Soft Close Slim Seat Cover	QPS-WHT-7103UF	
Inlet outlet Gasket	ZPS-WHT-GK01	
Fixing Kit	ZPS-SNS-FB02	
ACCESSORIES RECOMMENDATION		
Concealed cistern	JCS-WHT-2400,JCS-WHT-2400P,JCS-WHT-2400S,JCS-WHT-2431,JCS-WHT-2431P,JCS-WHT-2431S	
CARE AND CLEANING CHIREHNES		

CARE AND CLEANING GUIDELINES

- Vitreous china sanitary ware products are fragile in nature and need to be handled with care (to avoid personal injury) at all times during its storage, handling, installation and use thereafter.
- The product is heavy and it is recommended that two persons hold it while it is being fixed.
- ¬ Carefully inspect the new product for damage before installation.
- ¬ Risk of product damage. Over tightening may cause breakage or chipping of vitreous china.
- \neg Risk of external leakage. Do not lift or rock the bowl after placement.
- Always test your cleaning solution on an inconspicuous area on the product before applying it to the entire surface.
- ¬ Do not allow cleaners to sit or soak on the product.
- Use a soft, dampened sponge or cloth to clean. Never use abrasive material like a bristle brush or scouring pad.
- ¬ Wipe surfaces clean and rinse completely with water immediately after applying cleaners.
- Clean Chrome, stainless steel surfaces once a week. Do not use cleaners containing chloride on chrome, stainless steel. If used, rinse the surface immediately to prevent corrosion.
- ¬ Wherever chrome plating is used on the products, use only warm water to clean and then dry with a soft cloth.

QUALITY MANAGEMENT SYSTEM - ISO 9001



DISCLAIMER: Our every effort has been made to ensure factual accuracy, the information presented subject to changes due to requirements in different sites, markets and/ or countries. All dimensions are in mm (Tolerance ± 5 MM). Jaquar reserves the right to make the necessary amendments at any time without prior notice.
For Installation Refer Actual Product