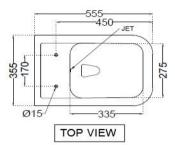
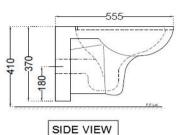
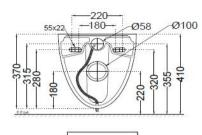
jaquar.com Document No. SNW/FLS/24/953JUFSM











1.5.	
General Information	
Product Code	FLS-WHT-5953JUFSM
Brand	Jaquar
Colour	White
Туре	Wall Hung WC
Material	Ceramic-Vitreous China (VC)
Product Specification	
Product Dimension	355x555x370 mm
Bowl Opening (Inner Dimension)	275x335 mm
Product Net Weight	19. kg
Product Gross Weight	25. kg
Packaging Dimension	435x385x570 mm
Outlet	Horizontal
Inlet Hole And Outlet Hole Dimension	Internal diameter of inlet hole Ø 58 +2 /-1 mm
	External diameter of outlet hole dia. Ø 100 ± 5 mm
Product Features	Rimless bowl design ,Regular, Dual & I Flush advantages Complete Trap Glaze,Packed with Accessories UF Soft Close Slim Seat Cover Dual Flushing-3/6 LPF,Anti germ glaze
ACCESSORIES INCLUDED	
Seat cover	FLS-WHT-5103UF
Inlet Outlet Gaskit	ZPS-WHT-GK01
Jet Pipe	ZPS-WHT-5601
ACCESSORIES RECOMMENDATION	
Rag bolt	ZPS-MST-RB07
Concealed cistern	JCS-WHT-2400S,2400FS,2400WS

CARE AND CLEANING GUIDELINES

- Vitreous china sanitary ware products are fragile in nature and need to be handled with care (to avoid personal injury) at all times during its storage, handling, installation and use thereafter.
- The product is heavy and it is recommended that two persons hold it while it is being fixed.
- \neg Carefully inspect the new product for damage before installation.
- $\!-\!$ Risk of product damage. Over tightening may cause breakage or chipping of vitreous china.
- ¬ Risk of external leakage. Do not lift or rock the bowl after placement.
- Always test your cleaning solution on an inconspicuous area on the product before applying it to the entire surface.
- \neg Do not allow cleaners to sit or soak on the product.
- Use a soft, dampened sponge or cloth to clean. Never use abrasive material like a bristle brush or scouring pad.
- \neg Wipe surfaces clean and rinse completely with water immediately after applying cleaners.
- n Clean Chrome, stainless steel surfaces once a week. Do not use cleaners containing chloride on chrome, stainless steel. If used, rinse the surface immediately to prevent corrosion.
- \neg Wherever chrome plating is used on the products, use only warm water to clean and then dry with a soft cloth.

QUALITY MANAGEMENT SYSTEM - ISO 9001



DISCLAIMER: Our every effort has been made to ensure factual accuracy, the information presented subject to changes due to requirements in different sites, markets and/ or countries. All dimensions are in mm (Tolerance ± 5 MM). Jaquar reserves the right to make the necessary amendments at any time without prior notice.
For Installation Refer Actual Product